

GMT MONTHLY MEMBERSHIP PROGRESS REPORT

Results as of: 2/29/2020

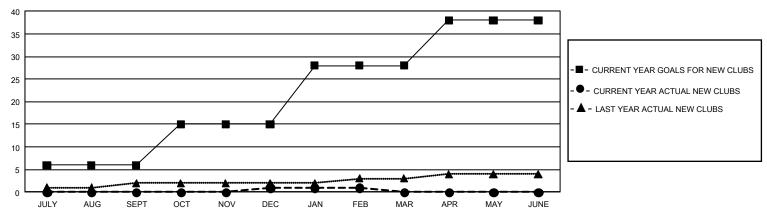
GMT Constitutional Area 4, Group A

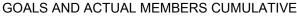
GMT: OPEN

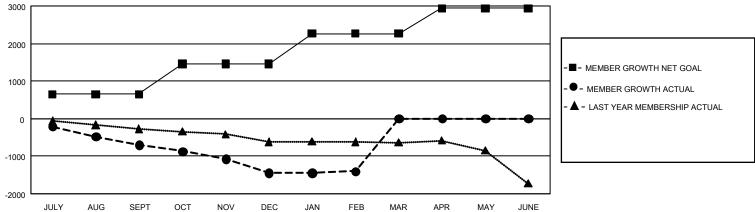
REPORT DOES NOT INCLUDE CLUBS IN UNDISTRICTED AREAS.

Clubs				Members				
	RESULTS FOR	R 2019-2020		RESULTS FOR 2019-2020				
QUARTER	NEW CLUB GOAL	NEW CLUBS	DROPPED CLUBS	QUARTER MEME	BER GROWTH NET GOAL	MEMBER GROWTH ACTUAL	DROPPED MEMBERS ACTUAL (including transfers)	
JULY/AUG/SEPT OCT/NOV/DEC	18 27	0 1	21 7	JULY/AUG/SEPT OCT/NOV/DEC	1,935 2,436	576 890	1,178 1,541	
JAN/FEB/MAR APR/MAY/JUNE	39 30	0	9	JAN/FEB/MAR APR/MAY/JUNE	2,412 2,031	829 0	740 0	

GOALS AND ACTUAL NEW CLUBS CUMULATIVE







DROPPED CLUBS: 37		1,128 CLUBS OF 2,756 ADDED 1 OR MORE NEW MEMBERS	GENDER DISTRIBUTION MALE 50,719 (78.64%)		
DROPPED MEMBERS			FEMALE	13,773 (21.36%)	
DECEASED	541	CLICK HERE FOR CUMULATIVE	TOTAL FAMILY UNIT MEMBERS		1,853
CLUB CANCELLED 0		MEMBERSHIP DATA			014
OTHER	2,918		FAMILY MEMBERS PAYING HALF DUES		914
TOTAL	3,459				